ا**لبنك التجاري للخدمات المالية (ذ.م.م.)** ص.ب ۲۳۲۳، الدوحة، قطر هاتف: ۹۷۲۲ ۴۵۶۹ ۴۹۷+ فاکس: ۹۷۲۸ ۱۹۵۷ ۴۶۶۲



July 19, 2023

GLOBAL MARKETS

4,555.0 34,951.9 15,841.4 7,453.7	32.2 366.6	0.7	MTD (%)	YTD (%)
34,951.9 15,841.4	366.6		2.4	10.0
34,951.9 15,841.4	366.6		2.4	
15,841.4		1.1		18.6
•	120.1	1.1	1.6	5.4
7 453 7	128.1	0.8	4.4	44.8
7,733.7	47.3	0.6	(1.0)	0.0
16,125.5	56.8	0.4	(0.1)	15.8
7,319.2	27.5	0.4	(1.1)	13.1
6,365.0	(235.5)	(3.6)	10.5	15.5
32,493.9	102.6	0.3	(2.1)	24.5
19,015.7	(398.1)	(2.1)	0.5	(3.9)
3,197.8	(11.8)	(0.4)	(0.1)	3.5
66,795.1	205.2	0.3	3.2	9.8
10,306.0	25.7	0.3	2.3	(3.5)
11,768.7	(11.6)	(0.1)	2.7	11.6
9,697.6	16.5	0.2	1.5	(5.0)
4,022.0	3.0	0.1	6.1	20.6
7,320.0	32.9	0.5	4.1	0.4
4,809.8	52.2	1.1	0.9	(1.3)
1,985.9	5.5	0.3	1.4	4.8
711.5	2.4	0.3	3.1	2.9
5,836.0	26.5	0.5	2.6	21.2
79.6	1.1	1.4	6.3	(3.0)
75.8	1.6	2.2	7.2	(1.5)
2.6	0.1	4.7	(6.0)	(34.1)
1,977.2	24.8	1.3	2.9	7.5
3.8	(0.0)	(0.4)	2.0	1.3
	7,453.7 16,125.5 7,319.2 6,365.0 32,493.9 19,015.7 3,197.8 66,795.1 10,306.0 11,768.7 9,697.6 4,022.0 7,320.0 4,809.8 1,985.9 711.5 5,836.0 79.6 75.8 2.6 1,977.2	7,453.7 47.3 16,125.5 56.8 7,319.2 27.5 6,365.0 (235.5) 32,493.9 102.6 19,015.7 (398.1) 3,197.8 (11.8) 66,795.1 205.2 10,306.0 25.7 11,768.7 (11.6) 9,697.6 16.5 4,022.0 3.0 7,320.0 32.9 4,809.8 52.2 1,985.9 5.5 711.5 2.4 5,836.0 26.5 79.6 1.1 75.8 1.6 2.6 0.1 1,977.2 24.8	7,453.7 47.3 0.6 16,125.5 56.8 0.4 7,319.2 27.5 0.4 6,365.0 (235.5) (3.6) 32,493.9 102.6 0.3 19,015.7 (398.1) (2.1) 3,197.8 (11.8) (0.4) 66,795.1 205.2 0.3 10,306.0 25.7 0.3 11,768.7 (11.6) (0.1) 9,697.6 16.5 0.2 4,022.0 3.0 0.1 7,320.0 32.9 0.5 4,809.8 52.2 1.1 1,985.9 5.5 0.3 711.5 2.4 0.3 5,836.0 26.5 0.5 79.6 1.1 1.4 75.8 1.6 2.2 2.6 0.1 4.7 1,977.2 24.8 1.3	7,453.7 47.3 0.6 (1.0) 16,125.5 56.8 0.4 (0.1) 7,319.2 27.5 0.4 (1.1) 6,365.0 (235.5) (3.6) 10.5 32,493.9 102.6 0.3 (2.1) 19,015.7 (398.1) (2.1) 0.5 3,197.8 (11.8) (0.4) (0.1) 66,795.1 205.2 0.3 3.2 10,306.0 25.7 0.3 2.3 11,768.7 (11.6) (0.1) 2.7 9,697.6 16.5 0.2 1.5 4,022.0 3.0 0.1 6.1 7,320.0 32.9 0.5 4.1 4,809.8 52.2 1.1 0.9 1,985.9 5.5 0.3 1.4 711.5 2.4 0.3 3.1 5,836.0 26.5 0.5 2.6 79.6 1.1 1.4 6.3 75.8 1.6 2.2

QATAR MARKET OVERVIEW

GCC Fundamentals	P/E (x)	P/B (x)	Dividend Yield (%)	Value Traded (USD mn)
Qatar All Share	11.8	1.2	4.5	69.9
DSM 20	11.9	1.2	4.8	53.3
Saudi Arabia (TASI)	18.6	2.2	3.0	2,157.7
UAE (ADX)	16.2	2.4	2.2	248.5
UAE (DFM)	10.1	1.5	4.4	121.8
Kuwait (KSE)	16.8	1.5	3.0	254.3
Oman (MSM)	10.2	0.8	4.9	3.3
Bahrain (BAX)	7.5	0.8	6.5	1.1
Source: Refinitiv Eikon				

Source: Refinitiv Eikon	~ 1	45.01					- /-
Qatar Trading Activity	Close	1D Ch	ange	Performance		Vol.	P/E
	Price	Value	(%)		YoY (%)	('000)	TTM
				(%)			
Top Gainers							
MEKDAM HLD GRP	5.1	0.1	2.5	1.3	(12.9)	81.7	12.6
OOREDOO QSC	11.6	0.2	2.0	25.7	45.4	469.5	13.9
ZAD HOLDING	13.9	0.3	2.0	(0.0)	(16.1)	6.3	20.7
QAT GER MED DE	2.4	0.0	1.6	94.0	74.6	5,679.9	284.8
MANNAI CORP	5.4	0.1	1.5	(29.1)	(31.7)	380.5	NA
Top Losers							
WIDAM FOOD CO	2.6	(0.1)	(4.5)	27.2	(9.2)	6,544.4	NA
QA GEN INS REI	1.3	(0.0)	(2.3)	(11.4)	(28.0)	24.3	NA
INMA HOLDING	4.8	(0.1)	(2.1)	16.9	(9.9)	174.9	57.8
QA ISLAMIC INS	8.6	(0.1)	(1.7)	(1.2)	3.5	3.1	11.6
DLALA' BROKERA	1.5	(0.0)	(1.2)	27.6	(30.5)	76.2	NA

Source: Refinitiv Eikon; Note: Prices are in local currency.

MARKET COMMENTARY

Global

US stocks advanced on Tuesday, partly boosted by a round of solid bank earnings which helped put the Dow on track for its longest streak of daily gains in more than two years. The DJIA was up 1.1%, the S&P 500 gained 0.7% and Nasdaq 100 added 0.8%.

European shares rose as Swiss stocks firmed on a forecast upgrade by drugmaker Novartis, though a slide in shares of Sweden's Tele2 pushed the telecom sector index to its lowest level in over six months. The pan-European STOXX 600 ended 0.6% higher, after declines on Monday amid weak economic data from China pummeling Europe's luxury sector.

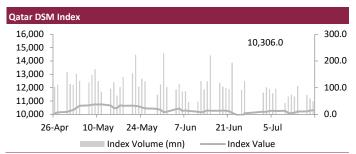
Japan's Nikkei share average rose 0.3%, as advances in bank and chiprelated stocks offset selling, driven by declines in Hong Kong and other regional equity markets. China stocks fell after weak economic data disappointed investors, while a raft of sell-side analysts lowered their fullyear growth forecast for the world's second-largest economy.

GCC

Most stock markets in the Gulf ended higher on Tuesday on bets for an imminent end to US interest rate hikes, although the Saudi index eased on volatile energy prices. Saudi Arabia's benchmark index eased 0.1% in a choppy trade, hit by a 2% slide in Dr Sulaiman Al-Habib Medical Services. Dubai's main share index gained 0.1%, trading at its highest since late 2015, led by a 1.1% rise in utility firm Dubai Electricity and Water Authority. In Abu Dhabi, the index inched 0.2% higher.

Qatar

Qatar's benchmark index gained 0.3%, help by the Mekdam Holding Group up (2.5%) and the Ooredoo (+2%) were the top gainer of the day. Out of the 47 traded stocks, 20 advanced, 23 declined and 4 remained unchanged. Total traded volume in the market was lower than the previous trading session. The Telecoms index up 1.8% and the Industrials index advanced by 0.3%, while Insurance index declined by 0.7%.



Source: Refinitiv Eikon

QE Sector Indices	Closing Level	1D Change (%)
Banks & Financial Services	4,241.3	0.0
Consumer Goods & Services	7,906.0	0.2
Industrials	3,863.1	0.3
Insurance	2,375.1	(0.7)
Real Estate	1,535.6	(0.1)
Telecoms	1,726.3	1.8
Transportation	4,859.0	(0.0)
Source: Refinitiv Eikon		

Qatar Trading Summary	Buy (%)	Sell (%)
Qatari Individuals	25.2	33.0
Qatari Institutions	24.6	30.1
Qatari – Total	49.8	63.1
Foreign Individuals	14.5	14.3
Foreign Institutions	35.7	22.6
Foreign – Total	50.2	36.9

Source: Qatar Exchange

Tel: +974 4449 5522 Fax: +974 444 19578 **البنك التجاري للخدمات المالية (ذ.م.م.)** ص.ب ٢٣٣٣، الدوحة، قطر هاتف: ٩٧٢٢ ع٩٧٤ + فاكس: ٩٧٧٨ ع٩٤٤ ع٩٧٨+



July 19, 2023

GLOBAL NEWS

- Bank of America surpassed Wall Street projections for Q2-23 earnings, earning more from loan payments from consumers and performing better than expected in its investment banking division. The bank reported a 7% increase in investment banking fees to USD 1.2bn, owing to higher interest payments and leasing revenue. (Source: Reuters)
- US retail sales rose less than expected in June as receipts at service stations and building material stores declined, but consumers boosted or maintained spending elsewhere, which likely kept the economy on a solid growth path in the Q2-23. (Source: Reuters)
- Government records reveal that England and Wales are on course for the greatest quarterly number of company insolvencies since early 2009, as firms struggle to repay COVID-19 loans amid a difficult economic background. (Source: Reuters)
- British grocery inflation eased for a fourth month in a row in July, seeing its steepest decline since it peaked in March this year, industry data showed, providing a bit of relief for cash-strapped consumers suffering from high prices. (Source: Reuters)
- Bank of Japan Governor Kazuo Ueda said on Tuesday there was still some distance to sustainably and stably achieving the central bank's 2% inflation target, signaling his resolve to maintain ultra-loose monetary policy for the time being. (Source: Mainichi)
- According to the country's top commerce official, the Chinese route to modernization will present greater development prospects for Japanese firms and the Chinese government will create a more favorable atmosphere for global enterprises investing in China. (Source: Reuters)
- China's economy grew more slowly than expected in the Q2-23, putting pressure on policymakers seeking to consolidate the recovery trend and raising expectations that the central government will soon roll out more stimulus measures. (Source: Cina Daily)
- ▶ Given the slower-than-expected consumption growth in June, analysts believe that well-targeted policy initiatives are required to maintain the responsibilities of raising domestic demand and bolstering consumption high on China's work agenda as part of the country's attempts to preserve a stable economic upturn. (Source: China Daily)
- Türkiye's central bank is expected to significantly increase its key policy rate this week, according to surveys, making good on its pledge of further tightening with another sharp hike to curb inflation that is set to rise again. (Source: Daily Sabah)

GCC NEWS

- According to a new poll, 83% of firms in the UAE are ready to integrate AI into their operations. While the UAE maintains its position as a worldwide hub for AI, a recent survey finds that 91% of UAE firms believe it will influence the economic environment for future growth in the area. (Source: Zawya)
- Dubai developer Emaar Properties has announced that leading ratings agencies - Fitch, Moody's and S&P Global - have upgraded its credit ratings, thus reflecting its strong financial performance and improved leverage ratios. (Source: Zawya)
- Masdar, an Abu Dhabi-based renewable energy company, and two Japanese companies, Mitsubishi Chemical Group Corporation and INPEX Corporation, have agreed to investigate the production of the world's first commercial-scale polypropylene made from CO2 and green hydrogen in Abu Dhabi. (Source: Zawya)
- ADNOC, Abu Dhabi's national oil corporation, has started work on the Middle East's first high-speed hydrogen refueling station in Masdar City, Abu Dhabi. According to a business release, the station will

- generate clean hydrogen using an electrolyzer driven by clean grid electricity and will be tested using hydrogen-powered cars from Toyota and Al Futtaim. (Source: Zawya)
- HH Sheikh Khaled bin Mohamed bin Zayed Al Nahyan, Crown Prince of Abu Dhabi and Chairman of the Abu Dhabi Executive Council, unveiled a new residential complex worth AED 8bn (USD 2.18bn) in Abu Dhabi. (Source: Zawya)
- Saudi Arabia's focus on encouraging entrepreneurship has paid off as startups in the Kingdom raised USD 446mn in the H1-23, the highest in the MENA region. (Source: Arab News)
- Despite tighter liquidity, banks in Saudi Arabia are expected to perform well this year thanks to a favorable operating environment in the Kingdom, according to credit rating agency Fitch. (Source: Trade Arabia)
- A debt of SAR 3bn (USD 800mn) was repaid by Saudi Arabian Mining Co., also known as Ma'aden, in what was its largest ever repayment ever as part of a strategy to improve the firm's capital performance. (Source: Arab News)
- During a high-level conference, Saudi Arabia and Turkiye inked an energy pact aimed at increasing cooperation in oil and gas production. The MoU includes the manufacture, marketing, distribution, and exchange of refined petroleum products, as well as the manufacture of petrochemicals. (Source: Arab News)
- Tethys Oil's share of the production, before government take from Blocks 3&4 onshore in the Sultanate of Oman, in June 2023 amounted to 262,861 barrels of oil, corresponding to 8,762 barrels of oil per day. (Source: Times of Oman)
- According to recent research, the total amount of contracts issued in the Sultanate of Oman climbed by 69.7% to USD 1.5bn in the Q2-23, up from USD 871mn in the Q2-22. (Source: Times of Oman)
- According to the country's most recent economic report, Bahrain had a real GDP growth rate of 2% in the Q1-23, propelled by a 3.5% increase in the non-oil sector. The initiative aims to stimulate growth, attract investments, and create job opportunities for the five priorities and 27 programs. (Source: Arab News)
- According to the Kuwait Central Statistical Bureau, consumer prices increased by 3.83% YoY in June. In Kuwait, the inflation rate climbed 0.54% monthly in June due to price increases in all major groups that impact the movement of important indices, including food, education, and clothes. (Source: Gulf News)

QATAR NEWS

- Qatar's housing market is gaining traction, with multiple developments planned since the Q1-23. According to ValuStrat, roughly 1,200 units were added during Q1-23, bringing the total residential stock to 336,440 units. These units are made up of about 42% villas and 58% flats. (The Peninsula)
- According to research released by QatarEnergy, the company's net earnings would increase by almost 58% in 2022, reaching QAR 154.6bn, up from QAR 97.9bn in 2021. (Source: Gulf News)
- According to research by the Investment Promotion Agency Qatar, Qatar is seeing a growing need for competent cybersecurity workers due to the rapid growth of new technology, which is playing a crucial role in the country's digital transformation initiatives. (Source: The Peninsula)
- According to Kamco Invest, a regional economic powerhouse, the huge North Field South (NFS) helped Qatar record a more than eightfold YoY increase in contract awards in the Q2-23. (Source: Gulf News)
- Qatar was the world's second largest LNG exporter in June. Qatar led the GECF member countries in liquefied natural gas shipments last month. In June, worldwide LNG shipments were 32.18mn tons. (Source: Gulf News)

Commercial Bank Financial Services (L.L.C.)
PO Box 3232, Doha, State of Qatar
Tel: +974 4449 5522
Fax: +974 444 19578

البنك التجاري للخدمات المالية (ذ.م.م.) ص.ب ٢٣٢٣، الدوحة، قطر هاتف: ٩٥٥٢ ع٩٧٠+ فاكس: ٩٧٧٨ ع٤٤٤ ع٩٧٨+



July 19, 2023

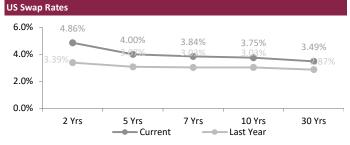
FX RATES

Currencies	Value	Currencies	Value
EUR/USD	1.1256	USD/QAR	3.6400
USD/JPY	138.8100	EUR/QAR	4.0972
GBP/USD	1.3064	JPY/QAR	0.0262
USD/CHF	0.8572	GBP/QAR	4.7553
USD/CAD	1.3167	CHF/QAR	4.2464
AUD/USD	0.6814	CAD/QAR	2.7645
NZD/USD	0.6272	AUD/QAR	2.4803
USD/INR	81.5600	INR/QAR	0.0446
USD/TRY	26.9187	TRY/QAR	0.1352
USD/ZAR	17.8522	ZAR/QAR	0.2039
USD/BRL	4.8105	BRL/QAR	0.7567
Source: Refinitiv Eikon			

INTERBANK OFFERING & US SWAP RATES

Duration	Overnight	1 Week	1 Month	3 Month	1 Year
LIBOR	5.06	0.08	5.36	5.58	6.04
EURIBOR	(0.65)	3.38	3.46	3.69	4.15
QAIBOR	5.60	5.65	5.75	6.00	6.13
SAIBOR	5.52	5.45	5.61	5.94	5.93
EIBOR	4.97	5.13	5.27	5.38	5.54
BMIBOR	5.82	6.06	6.76	6.63	6.78
KIBOR	2.31	3.56	3.94	4.19	4.63

Source: Refinitiv Eikon



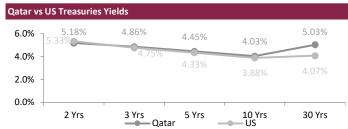
Source: Refinitiv Eikon

FX Commentary

The USD rose from a 15-month low against a basket of currencies on Tuesday after core retail sales saw strong gains in June, as investors wait for the Federal Reserve's interest rate decision next week. The US Dollar index was up 0.1% at 99.96.

The EUR/USD traded down 0.1% at 1.1226. The GBP/USD went down 0.3% at 1.3034 Both the ECB and the BoE are widely expected to raise their respective benchmark interest rates again when they next meet. The USD/JPY traded up 0.1% at 138.81 ahead of the BoJ policy meeting next week. The USD/CNY traded up 0.1% at 7.1786. The USD/CAD went down 0.2% at 1.3167. The risk-sensitive AUD/USD traded down 0.01% at 0.6814 and the NZD/USD traded down 0.8% at 0.6272.

SOVEREIGN YIELD CURVES & CDS SPREAD



Source: Refinitiv Eikon, Investing.com

5 Years CDS	Spread	6M Change
US	29.7	(2.8)
UK	28.8	6.1
Germany	14.5	(4.5)
France	25.0	2.5
Italy	89.6	(12.9)
Greece	72.4	(36.7)
Russia	13,775.2	0.0
Japan	16.8	(9.5)

5 Years CDS	Spread 60	vi Change
Turkey	440.7	(116.4)
Brazil	176.2	(66.6)
Egypt	1,248.4	517.0
Abu Dhabi	37.0	(6.7)
Bahrain	239.9	6.2
Dubai	74.2	(3.0)
Qatar	37.3	(9.9)
Saudi Arabia	53.7	(10.4)

Source: Refinitiv Eikon, worldgovernmentbonds.com

ECONOMIC CALENDAR

Time	Country	Event	Period	Survey	Prior
09:00	UK	CPI YoY	Jun	8.2%	8.7%
02:50	Japan	Exports YoY	Jun	2.2%	0.6%
02:50	Japan	Imports YoY	Jun	-11.3%	-9.9%
17:00	US	Existing Home Sales	Jun	4.21mn	4.30mn
09:00	UK	CPI MoM	Jun	0.4%	0.7%

Source: Refinitiv Eikon

GCC COMPANY RESULTS

CC CONTAINT RESULTS							
Company Name	Revenues (mn)	YoY (%)	QoQ (%)	Net Profit (mn)	YoY (%)	QoQ (%)	
Aldrees Petrol and Transport	3580.6	19.8	4.7	NA	NA	NA	
Muscat Gases Co	4.0	-20.4	-34.6	NA	NA	NA	
National Bank of Kuwait	288.0	18.4	3.6	141.1	16.4	5.2	
Commercial Bank	1779.4	11.9	2.8	803.0	1.0	6.9	
Masraf Al Rayan	1457.4	6.6	3.2	379.7	-25.9	-1.4	
National Bank of Umm Al-Qaiw	185.0	66.5	-2.4	116.0	68.7	-16.7	
Al Hassan Engineering Co	1.6	-35.3	1.0	-0.9	NA	NA	

Source: Refinitiv Eikon; Note: All figures are in local currency

البنك التجاري للخدمات المالية (ذ.م.م.) ص.ب ٢٣٣٣، الدوحة، قطر هاتف: ٩٧١٢ ع٩٧٤ ع٩٧٠ فاكس: ٩٧٧٨ ع٩٧٤ ع٩٧٨



July 19, 2023

QSE MAIN FINANCIAL INDICATORS (as on 18th July 2023)

Company	QSE IVIAIN FINANCIAL	Dividend Yield	P/B Ratio	P/E Ratio	EPS	BV/Share	Stock Price	
ONE 1.54 1.05 1.44 1.13 1.56 ONE	Company							Company
المديد المعادلة المع	ONB							ONB
Comm. Bank of Qatar	•							
Doha Bank								
Ahii Bank	Doha Bank							
البيان الدائياه العابد	Ahli Bank						4.05	
Rayan (4.05 0.96 22.17 0.14 2.59 2.47 1.51 1.07 1.70	Intl. Islamic Bank	4.00	1.72	15.32	0.64	6.00	10.00	
National Leasing 3.73 0.63 19.44 0.04 1.32 0.81 19.49 10.09 1.14 0.70 1.46 1.00 1.01 1.00 1.01 1.00 1.01 1.00 1.01 1.00 1.01 1.00 1.01 1.00	Rayan	4.05	0.96	22.17	0.14	2.59	2.47	
العادة 0.00 1.51 0.00 0.14 0.70 1.46 4.70 6.20 0.70 6.25 0.72 6.70 6.25 0.72 6.70 6.25 0.72 6.75	Qatar First Bank (QFC)	0.00	1.46	21.91	0.07	1.17	1.51	الأُول QFC
National (100 0.93 74.92 0.01 0.82 0.72 1.86 1.86 1.86 1.87 1.8	National Leasing	3.73	0.63	19.44	0.04	1.32	0.81	الاجارة
Inma 1.04 1.83 5.7.7 0.17 2.67 4.80 1.21 1.25 0.77 5.0 Ray Banks & Financial Services 3.80 1.21 11.55 0.77 5.20 1.84 1.89 1.84 1.80 1.84 1.80 2.44 1.30 2.44 1.80 1.84 1.80 1.80 1.81 1.81 0.01 0.30 2.44 0.73 1.84 1.84 1.81 0.01 0.30 2.44 0.73 0.74 1.86 1.81 1.84 0.05 1.24 0.73 6.21 1.86 1.86 1.89 2.54 0.00 2.72 0.00 0.31 1.86 2.57 0.00 0.60 2.16 5.38 1.81 1.81 1.82 1.75 0.00 0.60 2.16 5.38 8.21 1.76 1.78 1.78 1.78 1.78 1.78 1.78 1.78 1.78 1.78 1.78 1.78 1.78 1.78 1.78 1.78	Dlala	0.00	1.51	0.00	-0.14	0.70	1.46	دلالة
Banks Financial Services 3.80 1.21 11.25 0.77 5.20 1.20	Qatar Oman	0.00	0.93	74.92	0.01	0.82	0.72	قطروعمان
الد المراكب ا	Inma	1.04	1.83	57.77	0.17	2.67	4.80	إنماء
العلي المعادلة العلي المعادلة المعادلة العلي المعادلة العلي المعادلة العلي المعادلة	Banks & Financial Services	3.80	1.21	11.25	0.77	5.20		البنوك والخدمات المالية
Salam International 0.00 0.58 15.30 0.05 1.24 0.73 1.24	Zad Holding Company	4.25	2.96	20.69	0.68	4.47	13.90	
Medicare 423 1.78 21.64 0.28 3.70 6.21 طابقائد Cinema 1.96 1.49 59.44 0.04 2.12 3.06 1.00 2.12 3.06 1.00 2.12 3.06 1.00 2.12 3.06 1.00 2.16 5.38 5.20 6.01 2.16 5.38 2.58 6.00 2.16 5.38 2.58 6.00 2.16 5.38 6.00 2.16 5.38 6.00 2.16 5.38 2.58 6.00 2.16 5.38 4.00 2.00 6.00 2.16 5.38 4.00 2.00 1.00 2.00 6.00 2.16 5.38 4.00 2.00 1.00 1.00 2.00 1.00	Qatar German Co. Med	0.00	8.10	284.81	0.01	0.30	2.44	الطبية
Cinema 1.96 1.49 59.44 0.04 2.12 3.06 السياسة المؤلفة والمراقب المؤلفة والمؤلفة	Salam International	0.00	0.58	15.30	0.05		0.73	
العند البعد العند الع	Medicare	4.23	1.78	21.64		3.70		الرعاية
Widam 0.00 2.79 0.00 -0.34 1.08 2.58 2.87 0.00 -0.60 2.16 5.38 2.57 0.00 -0.60 2.65 7.59 14.07 محيد السابق محيد السابق 1.18 1.83 1.49 0.95 7.59 14.07 محيد السابق 2.50 7.59 14.07 1.40 محيد السابق 1.40 1.83 1.40 2.05 7.59 14.07 1.40 1.40 1.40 1.40 1.41 1.41 2.24 1.41 1.41 1.41 1.42 2.41 1.41 1.42 2.41 1.41 1.42 2.41 1.41 1.42 2.41 1.41 1.42 2.22 1.41 1.41 1.42 2.22 1.41 1.41 1.42 2.22 1.41 1.41 1.22 2.22 1.41 1.41 1.42 2.22 1.42 1.41 1.42 2.22 1.42 1.41 1.42 2.22 1.42 1.41 1.41 1.22 2.50 </td <td>Cinema</td> <td></td> <td></td> <td>59.44</td> <td></td> <td></td> <td></td> <td></td>	Cinema			59.44				
Mannai Corp. 1.86 2.57 0.00 0.60 2.16 5.38 3.84 3.94 3.95	Qatar Fuel							قطر للوقود
المراقب المعادلة المراقب المعادلة المراقب المعادلة المراقب المعادلة المراقب المعادلة المعادل	Widam							
البلديا العلم الع	·							
Consumer Goods & Services 4.23 1.75 17.85 0.25 3.22 3.71 2.94 الخدولية Ind. Manf. Co. 4.43 0.80 8.74 0.32 3.71 2.94 2.94 1.75 3.99 1.20 0.35 4.71 3.99 1.75 3.99 1.20 0.35 4.71 3.99 1.75 3.99 1.75 3.99 1.75 3.75 3.80 1.75 1.80 1.94 1.75 1.80 1.94 </td <td></td> <td></td> <td></td> <td></td> <td></td> <td></td> <td></td> <td></td>								
Ind. Manf. Co. 4.43 0.80 8.74 0.32 3.71 2.94 التحديليا National Cement Co. 7.51 0.89 12.20 0.35 4.71 3.99 11 3.99 1.16 6.94 11.95 3.99 4.16 6.94 11.95 3.99 4.16 6.94 11.95 3.99 11 1.46 6.94 11.95 2.03 3.91 11.06 11.05<							1.48	
National Cement Co. 7.51 0.89 12.20 0.35 4.71 3.99 الأستنت Jindustries Qatar 9.21 1.98 9.94 1.46 6.94 11.95 and outside outside 6.94 11.95 and outside outside outside 6.94 11.95 0.85 outside outside outside 6.94 11.95 0.85 1.00 outside outside outside 1.25 0.85 1.80 outside outside outside 1.80 1.81 1.88 0.16 1.94 2.03 outside outside 0.05 0.14 1.39 1.92 outside 0.00 0.65 20.39 0.11 1.41 2.22 1.93 0.01 0.								
Industries Qatar 9,21 1,98 9,94 1,46 6,94 11,95 11,95 11,95 11,95 11,95 11,95 12,25 12,25 12,25 13,75 18,00 14,95 14,95 14,11 11,64 1,55 13,75 18,00 14,95 14,95 14,11 11,64 1,55 13,75 18,00 14,95 14,95 14,11 11,64 1,55 13,75 18,00 14,95 14,11 14,15								
The Investors 0.00 1.65 20.39 0.11 1.41 2.22 Illustricity & Water 5.88 1.41 11.64 1.55 13.75 18.00 2.22 1.25 0.85 18.00 2.22 1.25 0.85 18.00 2.20 18.00 2.20 18.00 2.20 18.00 2.20 18.00 2.20 18.00 2.20 18.00 2.20 18.00 2.20 18.00 2.20 2.20 18.00 2.20 18.00 2.20 18.00 2.20 2.21 19.00 2.20 2.21 2.20 <th< td=""><td></td><td></td><td></td><td></td><td></td><td></td><td></td><td></td></th<>								
Electricity & Water 5.28 1.41 11.64 1.55 13.75 18.00 كيراء وماء Aamal 5.85 0.70 14.87 0.06 1.25 0.85 0.85 Gulf International 4.94 1.08 12.88 0.16 1.94 2.03 0.18 1.28 0.16 1.94 2.03 1.20 0.20 1.20 0.00 1.05 20.39 0.11 1.41 2.22 1.29 1.20 0.00 1.06 20.39 0.11 1.41 2.22 1.29 1.016 1.02 1.29 1.016 1.02 1.29 1.016 1.02 1.29 1.016 1.02 1.29 1.016 1.02 1.29 1.016 1.02 1.02 1.03 8.61 0.02 2.08 2.80 1.02 1.03 8.64 0.02 2.00 2.24 0.24 2.04 2.04 2.04 2.04 2.04 2.04 2.04 2.04 2.04 2.04 2.04 2.04 <td< td=""><td>•</td><td></td><td></td><td></td><td></td><td></td><td></td><td>J</td></td<>	•							J
Aamal 5.85 0.70 14.87 0.06 1.25 0.85 اعمال الخليج الدالية Gulf International 4.94 1.08 12.88 0.16 1.94 2.03 20.04 Integration 2.03 1.92 2.03 1.92 2.04 1.93 1.92 2.04 1.93 1.92 1.93 1.92 1.93 1.92 1.93 1.92 1.93 1.92 1.93 1.92 1.93 1.06 1.22 1.29 1.93 1.06 1.22 1.29 2.04 2.24 1.03 8.04 0.08 2.08 2.08 2.08 2.08 2.00								-,-
Gulf International 4.94 1.08 12.88 0.16 1.94 2.03 الخليج الدولية Mesaieed 5.72 1.48 15.16 0.14 1.39 1.92 1.92 Inmustrient 0.00 1.65 20.39 0.11 1.41 2.22 1.29 3.01 1.41 1.22 1.29 1.02 1.02 1.02 1.20 1.02 1.02 1.02 1.02 1.02 1.03 1.04 1.04 1.02 1.02 1.02 1.03 1.04 1.04 1.02 1.02 1.02 1.03 1.04	•							
Mesaieed 5.72 1.48 15.16 0.14 1.39 1.92 سيعيد السيعيد المسيعيد المس								
استثمار القابطية العلاقة العل								_
QAMCO 6.99 1.12 9.31 0.16 1.22 1.29 1.29 Industrials 7.39 1.36 10.98 0.38 2.68 Legal Legal Legal Legal 1.22 1.22 1.29 2.24 1.22 1.24 Legal Eact of Section 1.22 2.40 2.24								
Industrials 7.39 1.36 10.98 0.38 2.68 Qatar Insurance 0.00 0.91 24.58 0.02 2.40 2.24 2.24 Badder Insurance 6.52 1.03 8.64 0.20 2.30 2.30 2.30 Industrials 6.52 1.03 8.64 0.20 2.30 2.30 2.30 Industrials 0.00 0.25 0.00 -0.61 5.19 1.30 1.31 Industrials 3.58 1.31 12.37 0.20 2.16 2.79 1.36 Islamic Insurance 5.24 3.10 11.63 0.73 3.04 8.59 1.51 1.62 2.84 8.59 1.51 1.62 2.84 8.59 1.52 1.62 2.84 8.59 1.53 1.62 2.84 1.62 2.84 1.62 2.84 1.62 2.84 1.62 2.84 1.62 2.84 1.62 2.84 1.62 2.84 1.62 2.84	•							
Qatar Insurance 0.00 0.91 24.58 0.02 2.40 2.24 2.24 Doha Insurance 6.52 1.03 8.64 0.20 2.30 2.30 2.30 General Insurance 0.00 0.25 0.00 -0.61 5.19 1.30 1.30 Iklalacj Takaful 3.58 1.31 12.37 0.20 2.16 2.79 2.16 Islamic Insurance 5.24 3.10 11.63 0.73 3.04 8.59 3.58 Insurance 4.40 1.82 13.13 0.24 1.62 2.84 8.59 Insurance 1.52 0.82 0.00 0.01 2.33 1.04 1.16 2.84 1.16 1.16 United Dev. Company 4.73 0.37 10.41 0.11 3.14 1.16 1.11 3.14 1.16 1.11 3.14 1.16 1.11 3.14 1.16 1.11 3.14 1.16 1.11 3.14 1.16 1.11 3.14 1.16 1.11 3.14 1.16 1.11 3.14 1.16 1.11 3.14 1.16 1.11 3.14 1.16 1.11 3.14 1.16 1.11 3.14 1.16 <							1.29	
Doha Insurance 6.52 1.03 8.64 0.20 2.3							2.24	
العامة الملاحدة العنامة (عدال العامة العامة (عدال								
Alkhaleej Takaful 3.58 1.31 12.37 0.20 2.16 2.79 2.79 Islamic Insurance 5.24 3.10 11.63 0.73 3.04 8.59 الاسلامية QLM 4.40 1.82 13.13 0.24 1.62 2.84 2.84 1.70 Augustance 1.52 0.82 0.00 0.01 2.33 2.33 1.16 1.16 United Dev. Company 4.73 0.37 10.41 0.11 3.14 1.16 3.72 1.70 1.70 1.70 2.59 5.74 2.59 5.74 2.59 7.72 2.72 2.72 2.72 2.72 2.72 2.72 2.72 2.72 2.72 2.72 2.72 2.72 2.72 2.72 2.72 2.72 2.72 2.72<								
الأسلاَمية العلمية ال								
QLM 4.40 1.82 13.13 0.24 1.62 2.84 Performance Insurance 1.52 0.82 0.00 0.01 2.33 United Dev. Company 4.73 0.37 10.41 0.11 3.14 1.16 1.16 United Dev. Company 4.73 0.37 10.41 0.11 3.14 1.16 1.16 Barwa 6.77 0.48 8.79 0.29 5.47 2.59 9 Ezdan Holding 0.00 0.88 1223.08 0.00 1.26 1.11 1.11 Mazaya 0.00 0.90 23.35 0.04 0.83 0.80 0.80 Neal Estate 4.67 0.47 11.51 0.05 1.90 1.56 Ooredoo Vodafone Qatar 5.21 1.79 15.35 0.12 1.14 1.92 0.00 0.00 Vodafone Qatar 5.21 1.79 15.35 0.12 1.14 1.92 1.024 1.024 1.024 Quatar Navigation 3.42 0.73 11.46 0.89 14.12 10.24 1.024 1.024 1.024 1.024 1.024 1.024 1.024 1.024 1.024 1.024 1.024								
Insurance 1.52 0.82 0.00 0.01 2.33 United Dev. Company 4.73 0.37 10.41 0.11 3.14 1.16 Barwa 6.77 0.48 8.79 0.29 5.47 2.59 5.99 Ezdan Holding 0.00 0.88 1223.08 0.00 1.26 1.11 1.11 Mazaya 0.00 0.90 23.35 0.04 0.88 0.80 0.80 Isastete 4.67 0.47 11.51 0.05 1.90 11.56 Ooredoo Vodafone Qatar 5.21 1.79 15.35 0.12 1.14 1.92 1.56 Ooredoo Vodafone Qatar 5.21 1.79 15.35 0.12 1.14 1.92 1.70 <t< td=""><td></td><td></td><td></td><td></td><td></td><td></td><td></td><td></td></t<>								
United Dev. Company 4.73 0.37 10.41 0.11 3.14 1.16 المتحدة للتنمية Barwa 6.77 0.48 8.79 0.29 5.47 2.59 5.99 Ezdan Holding 0.00 0.88 1223.08 0.00 1.26 1.11 1.11 Mazaya 0.00 0.90 23.35 0.04 0.88 0.80 0.00 Ivalia 4.67 0.47 11.51 0.05 1.90 11.56 Ooredoo Vodafone Qatar 5.21 1.79 15.35 0.12 1.14 1.92 0.00 0.	•						2.04	
Barwa 6.77 0.48 8.79 0.29 5.47 2.59 9.99 Ezdan Holding 0.00 0.88 1223.08 0.00 1.26 1.11 1.							1 16	
Ezdan Holding 0.00 0.88 1223.08 0.00 1.26 1.11 1.11 Mazaya 0.00 0.90 23.35 0.04 0.88 0.80 مزايا Acal Estate 4.67 0.47 11.51 0.05 1.90 11.56 Ooredoo Vodafone Qatar 5.21 1.79 15.35 0.12 1.14 1.92 11.06 Vedafone Qatar 4.15 1.53 13.98 0.44 3.92 11.02 11.02 Vedara Navigation 3.42 0.73 11.46 0.89 14.12 10.24 10.24 Gulf warehousing Co 2.95 0.89 8.17 0.41 3.81 3.39 3.39 Vidict 3.07 2.17 16.13 0.26 2.03 4.23 4.23 Transportation 3.21 1.15 13.44 0.37 4.07 4.07	. ,							•
Mazaya 0.00 0.90 23.35 0.04 0.88 0.80 مزايا Real Estate 4.67 0.47 11.51 0.05 1.90 11.56 Ooredoo Ooredoo 3.72 1.50 13.91 0.74 7.59 11.56 Ooredoo Vodafone Qatar 5.21 1.79 15.35 0.12 1.14 1.92 1.14 1.92 Vedacoon 4.15 1.53 13.98 0.44 3.92 1.15 1.16 0.89 14.12 10.24								
Real Estate 4.67 0.47 11.51 0.05 1.90 Ooredoo 3.72 1.50 13.91 0.74 7.59 11.56 Ooredoo Vodafone Qatar 5.21 1.79 15.35 0.12 1.14 1.92 1.14 1.92 Vodafone Qatar 4.15 1.53 13.98 0.44 3.92 1.02 1.024 1.024 Valar Navigation 3.42 0.73 11.46 0.89 14.12 10.24 10.24 Oulf warehousing Co 2.95 0.89 8.17 0.41 3.81 3.39 3.39 Vakilat 3.07 2.17 16.13 0.26 2.03 4.23 4.23 Transportation 3.21 1.15 13.44 0.37 4.07 4.07	•							
Ooredoo 3.72 1.50 13.91 0.74 7.59 11.56 Ooredoo Vodafone Qatar 5.21 1.79 15.35 0.12 1.14 1.92							0.80	
Vodafone Qatar 5.21 1.79 15.35 0.12 1.14 1.92 1.92 Telecoms 4.15 1.53 13.98 0.44 3.92 1.02 1.02 Qatar Navigation 3.42 0.73 11.46 0.89 14.12 10.24 10.24 Gulf warehousing Co 2.95 0.89 8.17 0.41 3.81 3.39 3.39 Nakilat 3.07 2.17 16.13 0.26 2.03 4.23 4.23 Transportation 3.21 1.15 13.44 0.37 4.07 4.07							11 56	
Telecoms 4.15 1.53 13.98 0.44 3.92 Qatar Navigation 3.42 0.73 11.46 0.89 14.12 10.24 July Warehousing Co 2.95 0.89 8.17 0.41 3.81 3.39 Nakilat 3.07 2.17 16.13 0.26 2.03 4.23 Transportation 3.21 1.15 13.44 0.37 4.07								
Qatar Navigation 3.42 0.73 11.46 0.89 14.12 10.24 10.24 Gulf warehousing Co 2.95 0.89 8.17 0.41 3.81 3.39 3.39 Nakilat 3.07 2.17 16.13 0.26 2.03 4.23 4.23 Transportation 3.21 1.15 13.44 0.37 4.07 4.07							1.52	
Gulf warehousing Co 2.95 0.89 8.17 0.41 3.81 3.39 0.26 3.21 0.26 2.03 4.23 0.26 <							10.24	
Nakilat 3.07 2.17 16.13 0.26 2.03 4.23 Transportation 3.21 1.15 13.44 0.37 4.07	9							
Transportation 3.21 1.15 13.44 0.37 4.07								
							20	
								J-20,

Source: Refinitiv Eikon; Note: The above-mentioned indicators were calculated according to the latest reliable financial data.

DISCLAIMER

It is understood that any opinions expressed by Commercial Bank Financial Services or its affiliates as to the commentary, market information, and future direction of prices of specific securities reflects the views of the individual analyst who issued them, and not necessarily represent the views of Commercial Bank Financial Services or its affiliates in any way. In no event shall CBFS or its affiliates have any liability for any direct or indirect losses incurred in connection with any decision made, action or inaction taken by any party in reliance upon the information provided in this materials or for any delays, inaccuracies, errors in, or omissions of the said information.



Contact: Commercial Bank Financial Services Dealing Room +974 - 44495050 www.cbfin.ga